





## EMERALD PLUS 10X20 VIEW 1








### EMERALD PLUS 10X20 VIEW 2







# EMERALD PLUS 10X20 VIEW 3







### EMERALD PLUS 10X20 SPECIFICATIONS

#### PANEL A (1) 170.875" W x 17" H Header Panel (Logo/Company

#### **PANEL B** (1) 55.5" W x 34.3125" H Graphic Panel

4" bleed top and bottom is recommended\*\*

### **PANEL C** (1) 55.5" W x 34.3125" H Graphic Panel

• 4" bleed top and bottom is recommended\*\*

#### **PANEL D** (1) 55.5" W x 34.3125" H Graphic Panel

• 4" bleed top and bottom is recommended\*\*\*

**PANEL E** (1) 40.3125" W x 42" H Graphic Panel

• See specs below for measurements pertaining to the bleed necessary for the location of the monitor

PANEL G (1) 23.25" W x 42" H Graphic Panel

For questions relating to preparing or submitting the artwork for your graphic panels, please contact Hillary Lloyd at Freeman, hillary.lloyd@freemanco.com.

